Ritco Logistics Limited

Date: 07/19/2022

To,
The Department of Corporate Services
BSE Limited
Phirozee Jeejeebhoy Towers
Dalal Street, Fort,
Mumbai - 400 001

To,
The Listing Department
National Stock Exchange of India Limited
Exchange Plaza, Plot no. C/1, G Block,
Bandra-Kurla Complex, Bandra (E),
Mumbai - 400 051

Dear Sir/ Madam,

Sub: Intimation of Schedule of Analysts Meet

Pursuant to Regulation 30 read with Schedule III of SEBI (Listing Obligations and Disclosure Requirements) Regulation, 2015, it is hereby intimated that the Company is meeting with analyst and group of investors at Gurgaon corporate office on 07/21/2022 and 07/22/2022.

Investor Presentation dated 07/19/2022 in this regard has already been submitted to the exchanges and also available at the website of the Company at www.ritcologistics.com. No unpublished price sensitive information shall be discussed during the meeting.

The schedule of the meetings is subject to change due to exigencies on the part of the analysts or the Company which may kindly be noted.

Thanking you,

Yours faithfully LOGISTICS LTD.

Name: Gitika Arora

Designation: Company Secretary & Compliance Officer



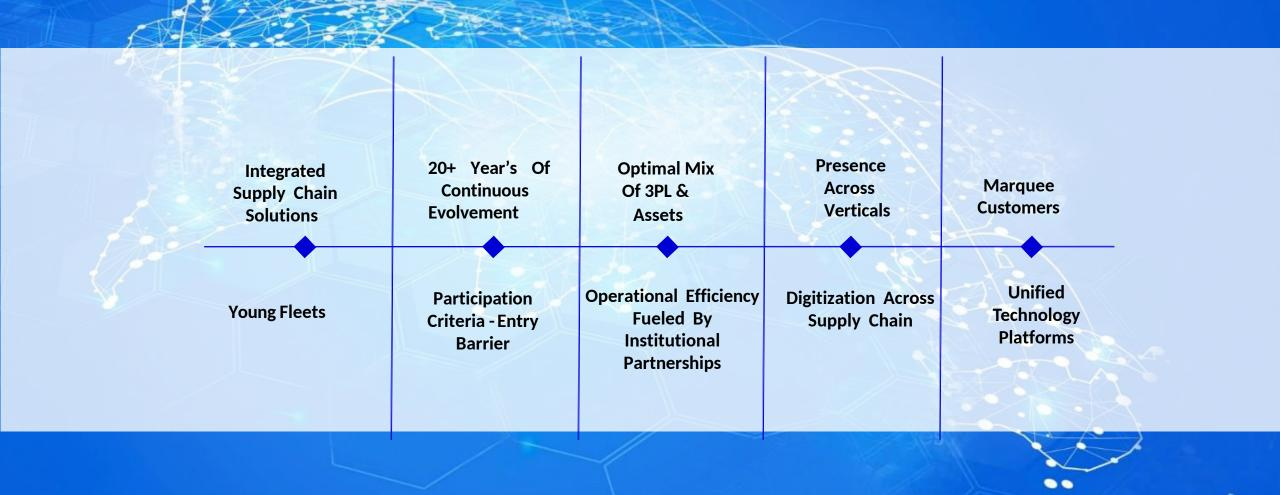
Corp. & Admin. Office: "RITCO HOUSE" 336, Phase-II, Udyog Vihar, Gurugram - 122 016, Haryana Ph.: 0124-4702300/301 E-mail: ho@ritcologistics.com CIN No.: L60221DL2001PLC112167 Regd. Office: 508, 5th Floor, Jyoti Shikhar Tower, District Centre, Janakpuri, New Delhi-110058 Ph.: 011-25522158







Ritco Logistics - At A Glance



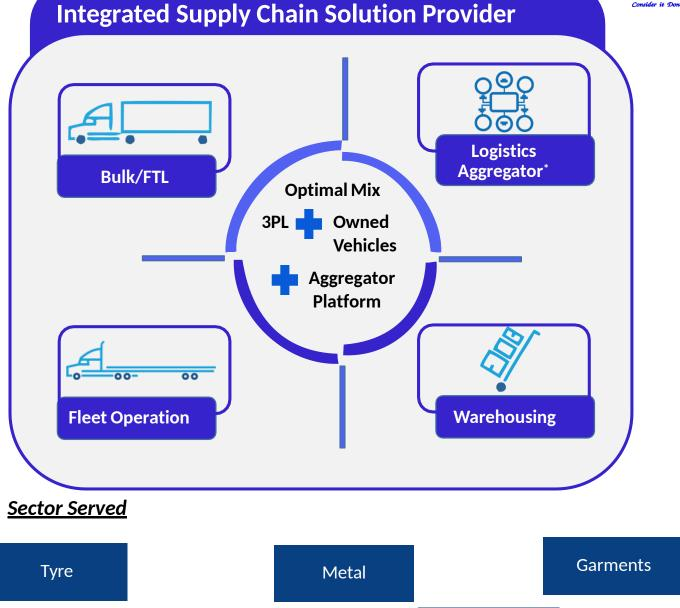


Electronic

Automobile

Petrochem

FMCG



Minerals

Cement

Our Journey - Continuous Evolvement to Lead the Segment



From Conventional Contract Logistics to Integrated Supply Chain Solutions Provider



- 100,000 + Vehicles added on Aggregator Platform
- Tie up with WhatsApp Messenger for auto communication with Venders Pan India.
- Ritco goes digital Paperless
- Migrated from BSE SME Platform to Main Board of BSE/NSE.
- · Result of new team in warehousing started, bagged many buss., approx.2 lac sqft
- Digital payment started with bank integration.
- System Security enhanced by introducing OTP Login
- Production of Mobile App started
- Ritco moving from MIS to BI & AI system
- Aggregator Truck Platform Created
- Got Listed in BSE SME Platform.
- Tie up with IRSFM (Institute of Road Safety & Management)
- Moved into FMCG segment
- Forayed into new segment of LTL services
- Real-time tracking systems introduced
- Moved into Textile segment
- Servicing 150 locations
- Acquired large petrochemical customers
- Incorporation of RITCO.
- Offering contract logistics-3PL

Diversification +
Young Fleets

Our Team





Manmohan P.S. Chadha Chairman



Sanjeev K. Elwadhi Managing Director



Dhananjay PrasadChief Executive Officer



Balvinder Singh BangaChief Technology Officer



Gautam MukherjeeChief Financial Officer



Rajesh Maurya Head Warehousing



Rejesh Mudaliar Business Head



Ajay Kumar Head Railway Operation



Aditya VermaIndependent Director



Vikram Suri Independent Director



Ranu Jain Independent Director



Gitika Arora Company Secretary & Compliance Officer

Optimal Mix - Reaping the Benefit



Particulars	3PL (Spot Hiring Basis)	Pure Owned Fleet	RITCO Aggregator Plateform + Owned fleet	
Revenue Generation				
S calability	Limited to vehicle availibilty	Limited to own fleet	Very High	
Cost Benefit	Limited because of spot freight	Cost is Fixed	Maximum benefit	
Dedicated Fleet (to-and-fro)	No	Yes	Yes	
C us tomiz ed vehicles	Limited	Yes	Yes	
Own Trucks Requirement (To Participate in Govt tender)	No	Yes	Yes	
Protection against Freight Voilatisation	No	Yes	Yes	
Operational Flexibility				
Journey Risk Management/Better Controls/Training/New Route Development	Limited	Yes	Yes	
Pressure of EMI/Running of Vehicles/Accident Risk/Driver Management	NIL	High	Nil	
Develop Rates on New routes	No	Yes	Yes	
Taxes & Duties				
Benefit of GST Input	No	Yes	Yes	
Overall View				
	S calability, however compressed margins	Fixed cost,Scale limitation	Sustainable Scale and Margins backed by operational efficiency	

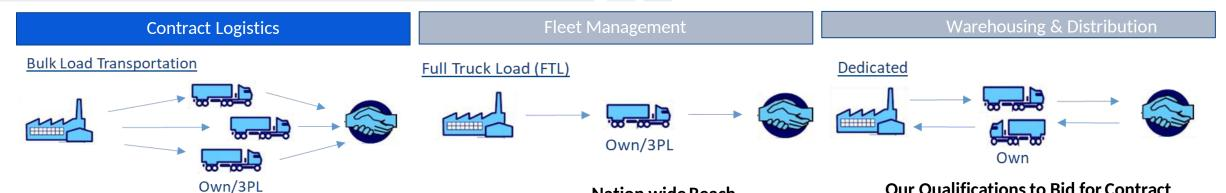
Business Segments - Presence across Wide Verticals



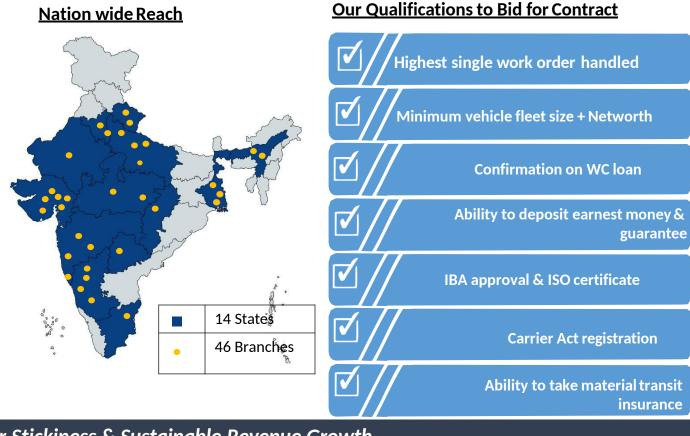
Broad Segment	B2B	FTL	Fleet Opns	Express	Warehousing	Aggregator Plateform	Freight Forwarding
Blue Dart	Yes	No	No	Yes	Yes	No	Yes
All Cargo Log	Yes	Yes	No	No	No	No	Yes
Mahindra Log	Yes	Yes	No	No	Yes	No	No
Gateway District Park	Yes	Yes	No	No	Yes	No	Yes
Transport Corporation	Yes	Yes	Yes	Yes	Yes	No	Yes
VRL Logistics	Yes	Yes	Yes	Yes	Yes	No	No
Gati	Yes	Yes	No	Yes	Yes	No	No
Ritco Logistics	Yes	Yes	Yes	No	Yes	Yes	No
Sical Logistics	Yes	Yes	No	No	Yes	No	No
Accuracy Shipping	Yes	Yes	Yes	No	Yes	No	Yes
AVG Logistics	Yes	Yes	Yes	No	No	No	No
Tiger Logistics	Yes	No	No	No	No	No	Yes
CJ Darcel	Yes	Yes	Yes	No	No	No	No

Business Verticals (1 of 3)





- **Customized solutions** tailored to customers
- PAN India, full filling orders of **B2B customers**
- Integrated services include logistics planning, control, and execution
- Long contract tenure with a historical renewal rate of 100%
- Pass through fuel costs clauses in contract
- Meeting **strict pre-qualification** criteria for large govt. contracts
- De-centralized Fleet Centers improves utilization of resources



Business Verticals (2 of 3)



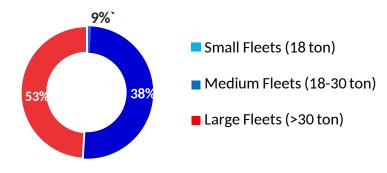
Contract Logistics

Fleet Management

Warehousing & Distribution

- Supports On-time pickup and delivery
- Various fleets suiting the client's requirement
- Optimal Mix of Medium and Large fleets
- Offers unutilized vehicle on short-term rentals
- Offer fleets on rent during peak agriculture demand
- Artificial intelligence identifies demand & routes fleets automatically during peek Agriculture season

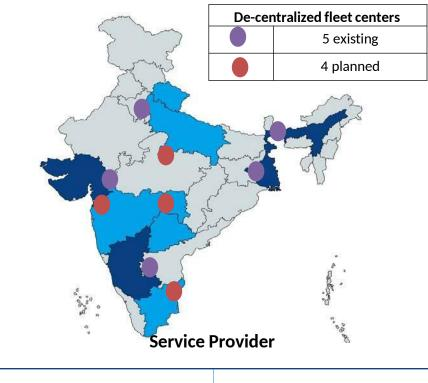
161 owned trucks



Institute of Road Safety & Management



- Driver Training
- Journey Risk Management
- Post Accident survey and accident counter measure
- Sarthi Award
- Medical Camp







Tyre Management

Expansion will provide competitive advantage over peers

Business Verticals (3 of 3)



Contract Logistics Fleet Management Secondary Distribution Own/3PL Own/3PL

- Time definite, Primary Secondary Freight-Service, Inter-State and Intra-state
- Catering to smaller orders
- Allowing to achieve optimum utilization rate
- ~2.75 lakhs Sq. ft. of warehouses
- "Multi "user warehouses" ensures higher efficiency
- Helping customers by providing warehousing, lower inventory, transport smaller & frequent shipments
- Value added services, includes, packing, kitting, sorting & labelling.



Improve efficiency



Save money



Measure emissions

Existing W/H

- Taratalla
- Dibrugarh
- Dankuni
- Dadri
- Bhadrak
- Khurda
- Bhiwandi
- Surat

Warehousing & Distribution

- W/H & 3PL
- Storage
- Packing & Repacking

Sorting & Repacking

8 existing

Warehouse

- Inventory control
- Primary & Secondary movement

The six fundamental w/h process compromise receiving ,put away ,storage,picking,packing,& shipping . Optimizing these six processes

Will allow you to streamline your w/h operation, reduce cost, & errors, and achieve a higher perfect order rate.




Customer Development - Select Marquee Customers





Client Relationship = Client Confidence
















Participation Criteria in Gov./Semi Gov./Blue Chip & Undertaking ...



Only few logistics company in India can participate in all cluster due high eligible criteria

BCPL	Eligibility Criteria
Work Order	Single Work Order > INR ~38Cr
Earnest Money Deposit	INR ~2Cr
Working Capital	INR ~8Cr
Performanc e Guarantee	Contract Value X 7.5%
Experience	Petrochemical delivery network of 5yr
Minimum Own Trucks	~50

GAIL	Eligibility Criteria
Work Order	Single Work Order > INR ~112Cr
Earnest Money Deposit	INR ~5Cr
Working Capital	INR ~22Cr
Bank Guarantee	Contract Value X 7.5%
Experience	Petrochemical delivery network of 5yr
Minimum Own Trucks	~100

These tenders have very high eligibility criteria and Only of few Logistics Company are eligible to participate

Experience must in petrochemical industry delivery network

Capacity to take **transit insurance**

Petrochemical



















Efficient Cashless Supply Chain backed by Strong IT Systems







Ritco unified Technology Platforms



Digitization across
Supply Chain



Efficient Cashless Supply Chain backed by Strong IT Systems (1 of 5)



Operational Efficiency fueled by Institutional Partnerships

Digitization across Supply Chain

Ritco unified Technology Paltforms

Tyre Maintenance



Outsource Tyre Management

Tyre on Lease

Role of JK Tyres

Procurement of new & retreaded tyre, fitment and repair, wheel alignment

Cost to Company

At competitive Cost Per Kilometre of INR 0.14 + GST

Benefit to Company

Best tyre care and maintenance practices
Corrective actions for abnormal wear Better
Fuel efficiency
Reduced accident risk

Vehicle AMC



Outsource Vehicle Maintenance

Discounted Vehicle Offering Role Of

Ashok Leyland

Maintenance of each vehicle for 8.5 years
Ensure downtime, optimum vehicle maintenance and downtime liability

Cost to Company

At competitive Cost Per Kilometre of INR 0.35 for 1st Year

Benefit to Company

Access to all Ashok Leyland workshop PAN India (+)
Dedicated Ashok Leyland workshops at our fleet centers

Efficient Cashless Supply Chain backed by Strong IT Systems (2 of 5)



Operational Efficiency fueled by Institutional Partnerships

Digitization across Supply Chain

Ritco unified Technology Paltforms

Route Expense Card







Outsource Cash Management

Zero balance card in name of driver Role of

Happay

Support electronic trip expenses Expense covers food cost

Cost to Company

Money calculated by artificial intelligence base on Cost Per Kilometre

Benefit to Company Eliminating cash requirement

Fuel Card



Card updated by artificial intelligence basis on Cost Per Kilometre

Discount Benefits

Toll Tag Card





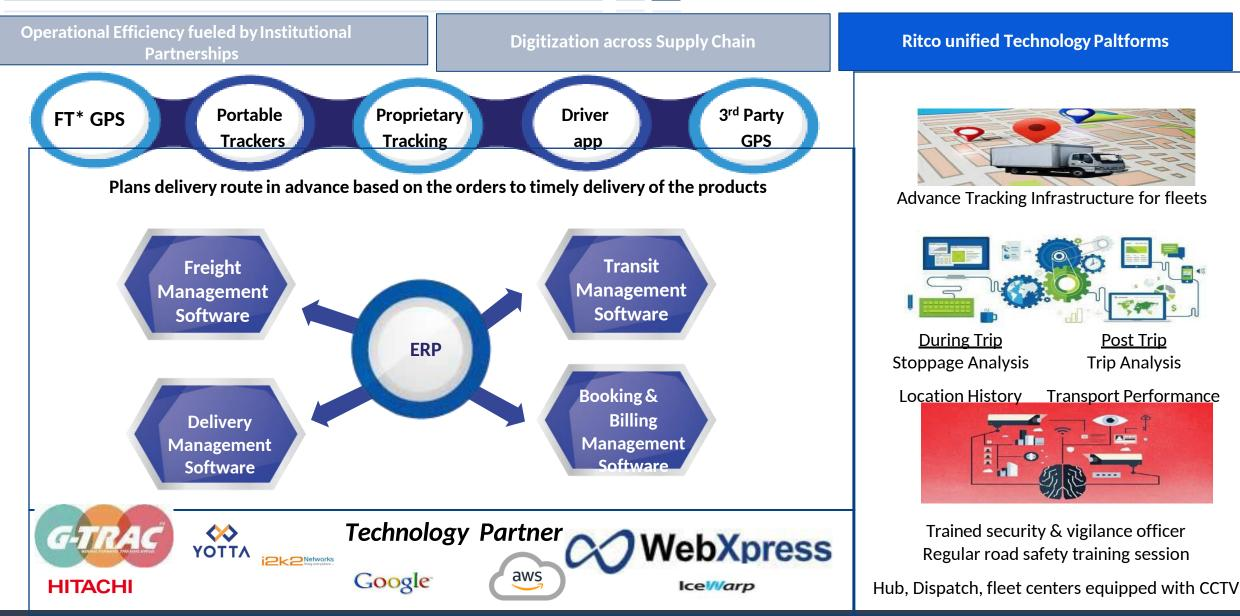


Automatic deduction of toll charges

Minimizes cash requirement & offers hassle free highways trip

Efficient Cashless Supply Chain backed by Strong IT Systems (3 of 5)





Efficient Cashless Supply Chain backed by Strong IT Systems (4 of 5)



Operational Efficiency fueled by Institutional Partnerships

Digitization across Supply Chain

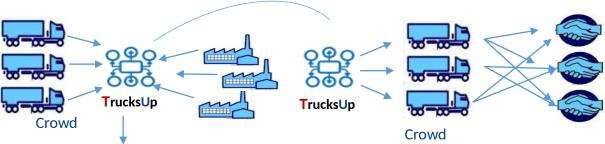
Ritco unified Technology Paltforms



(TrucksUp is our aggregator Platform)

100,000 vehicles
On this platform

Logistics Aggregator



Utilize crowd-sourced fleets

Offerings

- Exchanges (Latest Technology) and marketplace (Match the demand to supply)
- End-to-end supply chain network (Link Manufacturer to Last Mile)
- Vehicles finance assistance (Driver to Entrepreneur)

Latest Technology

- On route assistance & route optimisation
- Operation & accounting details
- Online vehicle tracking
- Cash less fleet operation

Marketplace

Increasing the asset utilization & truck running distance

Vehicles finance assistance

- Arrangement of chassis from OEM at best price
- Arrangement & facilitation of funds from Banks/NBFC at cheaper rate
- Arrangement of the cheapest Insurance
- Arrangement with Body Builders across country
- OEM will provide AMC for maintenance

Cost Benefit to Customer

 By removing the middle man "Broker" huge money will be saved, which will be shared among Us/Vehicle Owner and Customers.

By FY end will have 1,50,000 On Board

CONSOLIDATED INCOME STATEMENT

CONSOLIDATED INCOME STATEMENT			
Particulars (INR Lacs)	FY 22	FY 21	FY 20
Total Income	59,670	47,645	49,441
Expenses	57,450	46,816	48,314
EBIDTA (Including Other Income)	4,420	3,400	4,070
EBIDTA Margin	7.41	7.14	8.23
Exceptional Items	-	-	-
Depreciation & Amortization	869	1,181	1,624
Finance Cost	1,331	1,391	1,319
РВТ	2,220	829	1,127
Taxes	592	206	244
PAT	1,628	623	883
PAT Margin	2.73	1.31	1.79
EPS	2.54	3.61	6.00



CONSOLIDATED BALANCE SHEET

Particulars (INR Lac)	31.03.2021	31.03.2020
<u>ASSETS</u>		
I. NON CURRENT ASSETS		
(I) Tangible Assets	3,277	4,165
(ii) Intangile Assets	-	-
(iii) Capital Work-in-Progress	83	82
(iv) Intangible Assets under Development	-	-
(v) Long Term Loans & Advances	302	296
Total Non-Currents Assets	3,662	4,542
II CURRENT ASSETS		
(I) Current investments	114	102
(ii) Inventories	-	-
(iii) Trade Receivables	17,100	14,823
(iv) Cash and Cash Equivalent	2,793	3,178
(v) Short Term Loans and Advances	742	1,174
(vi) Other Current Assets	758	436
Total Current Assets	21,507	19,713
TOTAL ASSETS (I+II)	25,169	24,255

Particulars (INR Lac)	31.03.2021	31.03.2020
EQUITY AND LIABILITIES		
Equty Share Capital	2,448	2,448
Other Equity	8,308	7,685
Total Equity	10,755	10,132
B.LIABILITIES		
I) Non Current Liabilities		
a) Long Term Borrowings	2,527	4,232
b) Deferred Tax Liabilities (Net)	28	60
c) Other Long Term Liabilities	23	37
b) Long-term Provisions	82	70
Total Non Current Liabilities	2,660	4,400
II) Current Liabilities		
a) Short-Term Borrowings	9,689	8,283
b) Trade Payable	255	173
c) Other Current Liabilities	1,468	903
d) Short-Term Provisions	341	363
Total Current Liabilities	11,754	9,722
TOTAL EQUITY AND LIABILITIES (A+B)	25,169	24,255

CASH FLOW STATEMENT

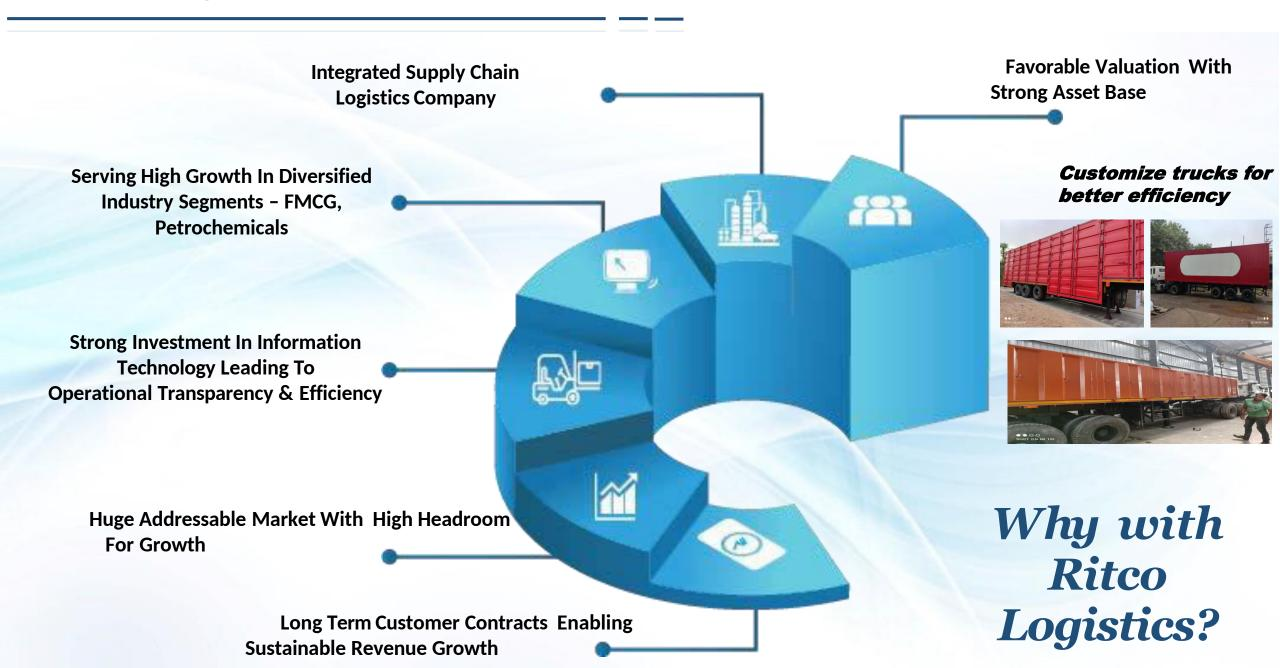


(Amount in Lacs)

(Amount in L			
Particulars Particulars	31st March	31st March	
	2021	2020	
CASH FLOW FROM OPERATING ACTIVITIES			
Net Profit Before Tax	829	1,127	
Adjustments for:			
Interest in FDR	-145	-143	
Interest from other	-	-14	
Depreciation	1,181	1,624	
Interest & Finance Charges	1,352	1,281	
Loos/(Profit) on sale of Fixed Assets	10	-3	
Issued Expenses Adjusted aginst share premium	-	-	
Operating Profit before working Capital Change	3,227	3,872	
Adjustments for:			
Increase/(Decrease) in Current Liabilities			
Trade Payable	82	-121	
Other Current Liabilities	565	-524	
Short Term Provision	-22	243	
Decrease/(Increase) in Current Assets			
Trade Receivable	-2,277	-3,366	
Inventory	-	-	
Other Current Assets	-322	-185	
loans and advances	432	-710	
Cash generated from operations	1,685	-791	
Appropriation Of Profit	ĺ		
Net income tax Paid or Payable	-238	-325	
Net Cash flow from Operating activities:(A)	1,446	-1,115	
	,	,	
CASH FLOW FROM INVESTING ACTIVITIES			
Intrest On FD	145	143	
Interest Recived from Other		14	
Purchase of Fixed Assets	-455	3	
(Increase)/Decrease in Long Term Advances	-6	-169	
Investment in FDR	-268	12	
Sale of Assets	150	-155	
Sale of Investment	-	5	
(Increase)/Decrease in Current Investments	-12	-	
(Increase)/Decrease in Long Term Provision Gratuity	12	-25	
Net Cash used in Investing activities: (B)	-433	-173	
CASH FLOW FROM FINANCING ACTIVITIES			
Interest Paid	-1,352	-1,281	
Increase/(Decrease) in Long term Borrowings	-1,705	-825	
Increase/(Decrease) in Short term Borrowings	1,392	3,751	
Issue of Share Capital	-	-	
Net Cash Flow from financing activities: (C)	-1,666	1,645	
Net increase in cash & Cash Equivalents : A+B+C	-653	357	
Opening Cash and Cash equivalents	1,352	996	
Closing Cash and Cash equivalents	699	1,352	
Closing Cash and Cash Equivalents	099	1,332	
Cash and Cash Equivalent Includes			
Cash In Hand	3	16	
Cheque in Hand	-	-	
Balance with Bank	696	1,336	
Closing Cash and Cash equivalents	699	1,352	
eduli dila eduli equitalello	055	1,332	

Ritco - Strong Value Proposition











Ritco Logistics Limited

Corporate Office: Ritco House, 336, Phase - II, Udyog Vihar, Gurugram,

Haryana, 122006

Tel. No.: +91-0124- 4702300

E-Mail: cs@ritcologistics.com

Website: www.ritcologistics.com